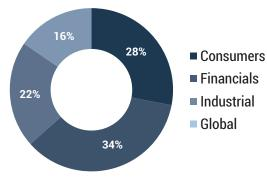
Narnolia®

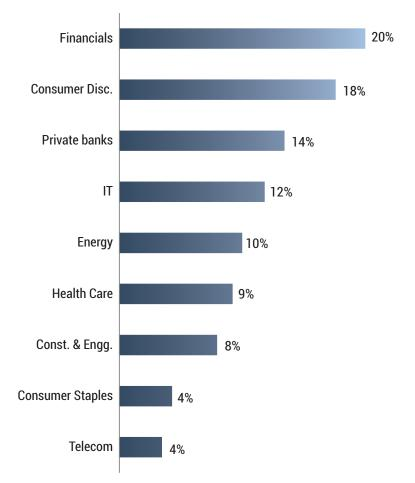
LARGE CAP

Large cap strategy comprises of companies those are leaders in the respective industry in which they operate. 80% weightage in this scheme is to companies those are part of Nifty Large cap 100 Index. This index constituents have high correlation (0.94) with Nifty 50 Index.

Stock Strategy:	The sub-strategy consists of 15-25 stocks to provide superior returns.	
	Maximum Weight on any stock will be +7% of its weight in the in Nifty 100 Index	
Sector Strategy:	+/(-) 10% of its weight in Nifty 100 Index	

Top 10 Companies Holdings%					
STOCK	SECTOR	WEIGHT			
TCS	Global	12%			
RELIANCE	Industrial	10%			
DMART	Consumers	10%			
HDFCBANK	Financials	8%			
LT	Industrial	8%			
MCDOWELL-N	Consumers	8%			
BAJFINANCE	Financials	7%			
SBILIFE	Financials	6%			
APOLLOHOSP	Consumers	6%			
ISEC	Financials	6%			





Narnolia®

LARGE CAP

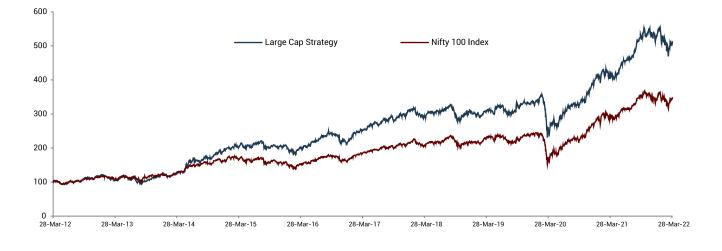
Fundamental Attributes		
Growth #	20.6%	
Return On Equity @	23.6%	
Valuation ^	38.5%	

Price Performance Vs Benchmark (March 2022)				
	Large Cap Portfolio	Nifty 100		
1 Month	1.1	3.8		
3 Months	-4.5	0.2		
6 Months	-2.7	-1.0		
1 Year	23.2	19.3		
2 Years	42.3	42.2		
3 Years	18.3	14.4		
4 Years	15.1	13.9		
5 Years	15.1	13.3		
7 Years	13.9	11.0		
Since Inception (28 march 2012)	17.7	13.2		

Portfolio Attributes				
No of Stocks	15			
% Assets in top 10 holdings	81%			
% Assets in Next 5 holdings	18%			

Performance Attributes				
	Portfolio	Benchmark		
Alpha	4.4			
Beta	0.97			
R - Square	82.9			
Sharpe	1.0	0.8		
Standard Deviation	17.8	16.7		
Max Drawdown	-35.3	-38.1		
Price/Earnings Ratio	35.5			
Annual tracking Error	7.4			
Information Ratio	0.6			

Please note:1mth/3mth/6mth/1yr - ABSOLUTE returns & the rest - CAGR returns



Rs.1 crore invested in Large cap Strategy at inception is worth Rs.5.0Cr. as on 31st March 2022. For the same period Rs.1 Cr. invested in Nifty 100 Index is now worth Rs.3.4 Cr.