

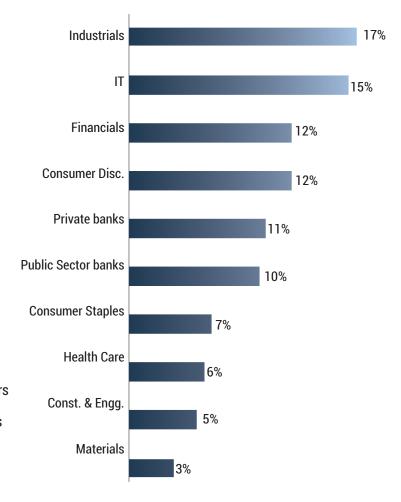
5 T x 5 T

STRATEGY

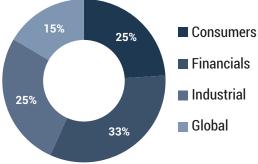
5T X 5T Strategy provides a unique theme-based investing opportunity in the Indian market. As India approaches towards becoming a 5 trillion economy by GDP, the total Market Cap of Indian companies will also set to increase by 11-12% CAGR. Some of the market cap gains will come from new listings but a large part of the gains will come from select themes. This strategy focuses on themes that should form part of India's next growth engine

Stock Strategy: The portfolio will consist of 15-20 stocks to provide superior returns. 2-6 stocks from each of the chosen 4-6 Selected Themes.

Top 10 Companies Holdings%			
STOCK	SECTOR	WEIGHT	
ICICIBANK	Financials	11%	
TCS	Global	10%	
SBIN	Financials	10%	
DMART	Consumers	9%	
SBILIFE	Financials	8%	
BRITANNIA	Consumers	7%	
CUMMINSIND	Industrial	6%	
NH	Consumers	6%	
PRAJIND	Industrial	6%	
KNRCON	Industrial	5%	



Selected Themes for 5TX5T





5 T x 5 T

STRATEGY

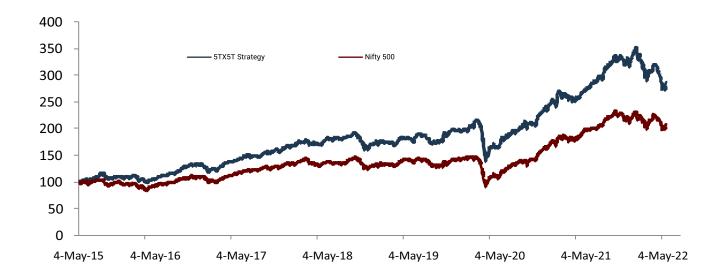
Fundamental Attributes		
Growth	24.0%	
Return on Equity	21.8%	
Valuation with percentage	56.9%	

Portfolio Attributes			
No of Stocks	16		
% Assets in top 10 holdings	78%		
% Assets in Next 5 holdings	19%		

Price Performance Vs Benchmark (May 2022)				
	5TX5T	Nifty 500		
1 year	7.2	6.8		
3 Years	15.1	12.9		
4 Years	12.0	11.0		
5 Years	14.3	11.1		
Since Inception (4th May 2015)	15.9	10.7		

Please note:1yr - ABSOLUTE returns & the rest - CAGR returns

Performance Attributes				
	Portfolio	Benchmark		
Alpha	5.2			
Beta	0.92			
R - Square	86.3			
Sharpe	0.9	0.6		
Standard Deviation	18.0	18.1		
Max Drawdown	-36.4	-38.3		
Price/Earnings Ratio	28.9			
Annual tracking Error	6.8			
Information Ratio	0.8			



Rs.1 crore invested in 5TX5T Strategy at inception is worth Rs.2.8 Cr. as on 31st May 2022. For the same period Rs.1 Cr. invested in Nifty 500 Index is now worth Rs.2.0 Cr.