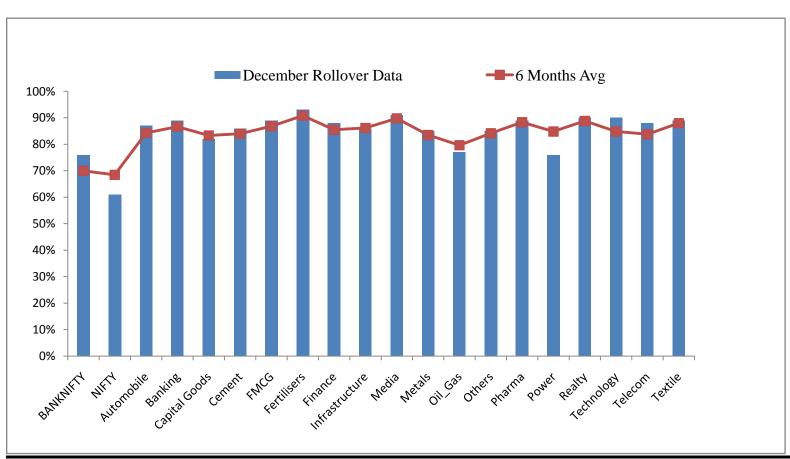


Sector Rollover Data Analysis - January - 2019 Expiry								
Sector	Symbol	3 Months Avg	6 Months Avg	Low of 6 Month	High in 6 Months	Dec-18	Jan-19	
Index	BANKNIFTY	71%	70%	64%	78%	64%	76%	
Index	NIFTY	69%	69%	61%	75%	74%	61%	
Automobile	Automobile	86%	84%	81%	87%	85%	87%	
Banking	Banking	88%	87%	85%	89%	87%	89%	
Capital Goods	Capital Goods	83%	83%	79%	87%	79%	82%	
Cement	Cement	85%	84%	80%	86%	83%	86%	
FMCG	FMCG	86%	87%	84%	89%	85%	89%	
Fertilisers	Fertilisers	91%	91%	88%	93%	90%	93%	
Finance	Finance	85%	86%	82%	90%	82%	88%	
Infrastructure	Infrastructure	86%	86%	82%	91%	86%	86%	
Media	Media	90%	90%	87%	92%	92%	91%	
Metals	Metals	83%	84%	79%	87%	79%	85%	
Oil_Gas	Oil_Gas	77%	80%	74%	85%	74%	77%	
Others	Others	84%	84%	82%	87%	84%	85%	
Pharma	Pharma	88%	88%	88%	89%	88%	89%	
Power	Power	82%	85%	76%	88%	84%	76%	
Realty	Realty	90%	89%	87%	90%	90%	90%	
Technology	Technology	88%	85%	79%	90%	84%	90%	
Telecom	Telecom	84%	84%	79%	88%	83%	88%	
Textile	Textile	88%	88%	86%	89%	88%	89%	





Rollover

92%

92%

90%

89%

86%

86%

86%

84%

82%

81%

81%

81%

**Symbol** 

BANKBARODA

**PNB** 

**SBIN** 

YESBANK

**AXISBANK** 

**IDFCFIRSTB** 

**RBLBANK** 

**ICICIBANK** 

**KOTAKBANK** 

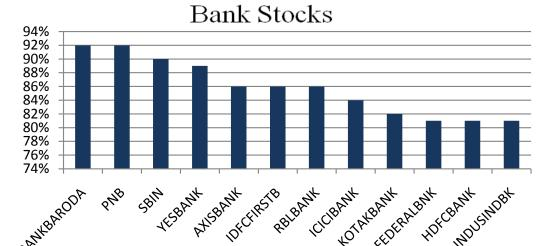
**FEDERALBNK** 

**HDFCBANK** 

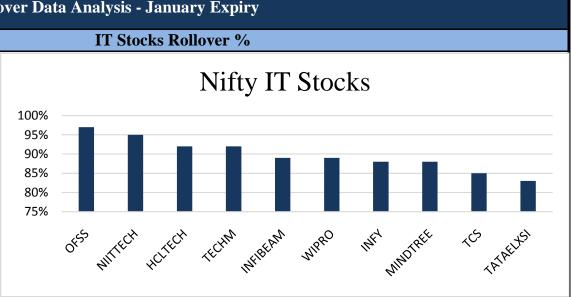
**INDUSINDBK** 

## **Rollover Data Analysis - January Expiry**

# **Banking Stocks Rollover %** 94% 92% 90% 88% 86% 84%

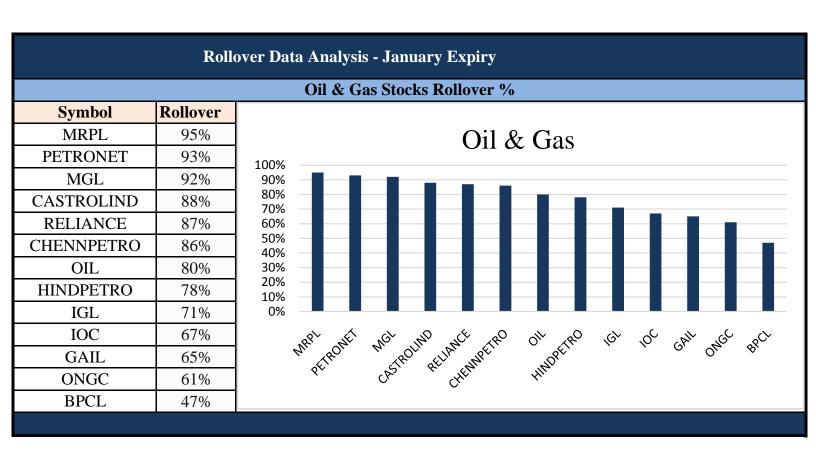


Roll
Rollover
97%
95%
92%
92%
89%
89%
88%
88%
85%
83%





#### **Rollover Data Analysis - January Expiry Power Stocks Rollover %** Rollover **Symbol Power Stocks ADANIPOWER** 99% 100% **CGPOWER** 98% 90% **TORNTPOWER** 97% 80% **RPOWER** 70% 96% 60% **TATAPOWER** 92% 50% 40% **RELINFRA** 89% 30% **SUZLON** 84% 20% 10% **NHPC** JULER COPONER RECORD RECORD RELINERA SULLON MIRC RECTO CESC 80% 0% **RECLTD** 79% **CESC** 77% **NTPC** 58% **POWERGRID** 39%





### Rollover Data Analysis - January Expiry **Metal Stocks Rollover % Symbol** Rollover **Metal Stocks JSWSTEEL** 96% TATASTEEL 91% **SAIL** 87% HINDALCO 86% **NMDC** 86% **VEDL** 84% SAIL HINDALCO JINDALSTEL 83% HINDZINC 81% NATIONALUM 76%



Rollover Data Analysis -Top 20 Stocks				
No.	Sector	Symbol	Dec-18	
1	Fertilisers	GSFC	99%	
2	Media	PVR	99%	
3	Power	ADANIPOWER	99%	
4	Banking	INDIANB	98%	
5	Banking	ORIENTBANK	98%	
6	FMCG	GODREJIND	98%	
7	Finance	CANFINHOME	98%	
8	Finance	REPCOHOME	98%	
9	Media	TV18BRDCST	98%	
10	Pharma	AJANTPHARM	98%	
11	Power	CGPOWER	98%	
12	Banking	ALBK	97%	
13	Banking	IDBI	97%	
14	Banking	KTKBANK	97%	
15	Banking	SYNDIBANK	97%	
16	Cement	INDIACEM	97%	
17	FMCG	BRITANNIA	97%	
18	FMCG	GODFRYPHLP	97%	
19	Pharma	STAR	97%	
20	Pharma	WOCKPHARMA	97%	

Narnolia Financial Advisors Ltd. is a SEBI registered Research Analyst having SEBI Registration No. INH300006500. The Company/Analyst (s) does/do not have any holding in the stocks discussed but these stocks may have been recommended to clients in the past. Clients of Narnolia Financial Advisors Ltd. may be holding aforesaid stocks.

The stocks recommended are based on our analysis which is based on information obtained from public sources and sources believed to be reliable, but no independent verification has been made nor is its accuracy or completeness guaranteed.

<u>Disclosures:</u> Narnolia Financial Advisors Ltd. (NFAL) (FormerlyMicrosec Capital Ltd.) is a SEBI Registered Research Analyst having registration no. INH300006500. NFALis engaged in the business of providing Stock Broking, Depository Participant, Merchant Banking, Portfolio Management & distribution of various financial products. Details of associate entities of NFAL is available on the website at www.narnolia.com

No penalties have been levied on NFAL by any Regulatory/Statutory authority. NFAL, it's associates, Research Analyst or their relative may have financial interest in the subject company. NFAL and/or its associates and/or Research Analyst may have beneficial ownership of 1% or more securities in the subject company at the end of the month immediately preceding the date of publication of the Research Report. NFAL and its associate company(ies), their directors and Research Analyst and their relatives may; (a) from time to time, have a long or short position in, act as principal in, and buy or sell the securities or derivatives thereof of companies mentioned herein. (b) be engaged in any other transaction involving such securities and earn brokerage or other compensation or act as a market maker in the financial instruments of the company(ies) discussed herein or act as an advisor or lender/borrower to such company(ies) or may have any other potential conflict of interests with respect to any recommendation and other related information and opinions.; however the same shall have no bearing whatsoever on the specific recommendations made by the analyst(s), as the recommendations made by the analyst(s) are completely independent of the views of the associates of NFAL even though there might exist an inherent conflict of interest in some of the stocks mentioned in the research report. Research Analyst may have served as director/officer, etc. in the subject company in the last 12 month period. NFAL and/or its associates may have received compensation from the subject company in the past 12 months. In the last 12 months period ending on the last day of the month immediately preceding the date of publication of this research report, NFAL or any of its associates may have: a) managed or co-managed public offering of securities from subject company of this research report, b) received compensation for investment banking or merchant banking or brokerage services from subject company of this research report, c) received compensation for products or services other than investment banking or merchant banking or brokerage services from the subject company of this research report. d) Subject Company may have been a client of NFAL or its associates during 12 months preceding the date of distribution of the research report. NFAL and it's associates have not received any compensation or other benefits from the Subject Company or third party in connection with the research report. NFAL and / or its affiliates may do and seek to do business including Investment Banking with companies covered in the research reports. As a result, the recipients of this report should be aware that NFAL may have a potential conflict of interest that may affect the objectivity of this report. Compensation of Research Analysts is not based on any specific Merchant Banking, Investment Banking or Brokerage service transactions. Research Analyst's views on Subject Company may vary based on Fundamental research and Technical Research. Proprietary trading desk of NFAL or its associates maintains arm's length distance with Research Team as all the activities are segregated from NFAL research activity and therefore it can have an independent view with regards to subject company for which Research Team have expressed their views.

Analyst Certification The views expressed in this research report accurately reflect the personal views of the analyst(s) about the subject securities or issues, and no part of the compensation of the research analyst(s) was, is, or will be directly or indirectly related to the specific recommendations and views expressed by research analyst(s) in this report.

#### Disclosure of Interest Statement-

_
NIL
NIL

A graph of daily closing prices of securities is available at www.nseindia.com, www.bseindia.com.

Correspondence Office Address: Arch Waterfront, 5th Floor, Block GP, Saltlake, Sector 5, Kolkata 700 091; Tel No.: 033-40541700; www.narnolia.com.

Registered Office Address: Marble Arch, Office 201, 2<sup>nd</sup> Floor, 236B, AJC Bose Road, Kolkata 700 020; Tel Np.: 033-4050 1500; www.narnolia.com

Compliance Officer: Manish Kr Agarwal, Email Id: mkagarwal@narnolia.com, Contact No.:033-40541700.

Registration details of Company: Narnolia Financial Advisors Ltd. (NFAL): SEBI Stock Broker Registration: INZ000166737 (NSE/BSE/MSEI); NSDL/CDSL: IN-DP-380-2018; Research Analyst: INH300006500, Merchant Banking: (Registration No.: INM000010791), PMS: (Registration No.: INP000002304), AMFI Registered Mutual Fund distributor: ARN 3087

Registration Details of Group entities: G. Raj & Company Consultants Ltd (G RAJ)-BSE Broker INZ260010731; NSDL DP: IN-DP-NSDL-371-2014 || Narnolia Commerze Limited (Formerly Microsec Commerze Ltd.)-MCX/NCDEX Commodities Broker: INZ000051636 || NarnoliaVelox Advisory Ltd. - SEBI Registered PMS: INP000005109 || Eastwind Capital Advisors Pvt Ltd. (EASTWIND)-SEBI Registered Investment Adviser: INA300005439 || Narnolia Insurance Brokers Limited (Formerly Microsec Insurance Brokers Ltd.)-IRDA Licensed Direct Insurance Broker (Life & Non-Life) Certificate No. 134, License No. DB046/02 || Narnolia Securities Ltd. (NSL)-AMFI Registered Mutual Fund distributor: ARN 20558, PFRDA NPS POP: 27092018 || Narnolia Capital Advisors Pvt. Ltd. - RBI Registered NBFC:B.05.02568.

## Disclaimer:

This report has been prepared by Narnolia Financial Advisors Ltd. (NFAL)and is meant for sole use by the recipient and not for public circulation. The report and information contained herein is strictly confidential and may not be altered in any way, transmitted to, copied or distributed, in part or in whole, to any other person or to the media or reproduced in any form, without prior written consent of NFAL. The report is based on the facts, figures and information that are considered true, correct, reliable and accurate. The intent of this report is not recommendatory in nature. The information is obtained from publicly available media or other sources believed to be reliable. Such information has not been independently verified and no guaranty, representation of warranty, express or implied, is made as to its accuracy, completeness or correctness. All such information and opinions are subject to change without notice. The report is prepared solely for informational purpose and does not constitute an offer document or solicitation of offer to buy or sell or subscribe for securities or other financial instruments for the clients. Nothing in this report constitutes investment, legal, accounting and tax advice or a representation that any investment or strategy is suitable or appropriate to your specific circumstances. The securities discussed and opinions expressed in this report may not be suitable for all investors, who must make their own investment decisions, based on their own investment objectives, financial positions and needs of specific recipient. Certain transactions -including those involving futures, options, another derivative products as well as non-investment grade securities - involve substantial risk and are not suitable for all investors. Each recipient of this document should make such investigations as it deems necessary to arrive at an independent evaluation of an investment in the securities of companies referred to in this document (including the merits and risks involved), and should con

This report is not directed or intended for distribution to or use by any person or entity resident in a state, country or any jurisdiction, where such distribution, publication, availability or use would be contrary to law, regulation or which would subject NFAL & its group companies to registration or licensing requirements within such jurisdictions.